Last Class: RPCs and RMI

- Case Study: Sun RPC
- Lightweight RPCs
- Remote Method Invocation (RMI)
 - Design issues



CS677: Distributed OS

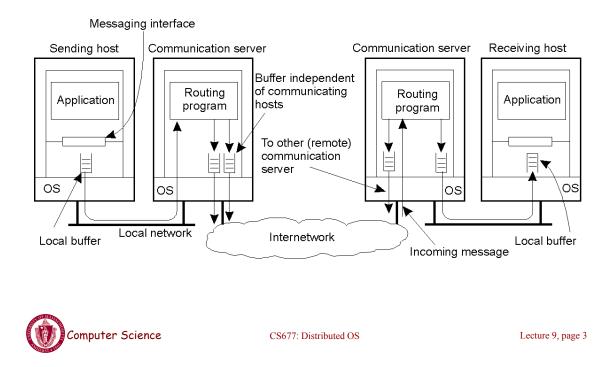
Lecture 9, page 1

Today: Communication Issues

- Message-oriented communication
 - Persistence and synchronicity
- Stream-oriented communication

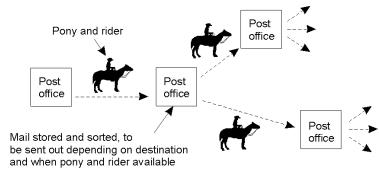


Persistence and Synchronicity in Communication



Persistence

- Persistent communication
 - Messages are stored until (next) receiver is ready
 - Examples: email, pony express





Transient Communication

- Transient communication
 - Message is stored only so long as sending/receiving application are executing
 - Discard message if it can't be delivered to next server/receiver
 - Example: transport-level communication services offer transient communication
 - Example: Typical network router discard message if it can't be delivered next router or destination



CS677: Distributed OS

Lecture 9, page 5

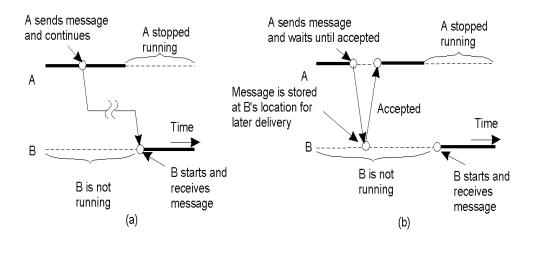
Synchronicity

- Asynchronous communication
 - Sender continues immediately after it has submitted the message
 - Need a local buffer at the sending host
- Synchronous communication
 - Sender blocks until message is stored in a local buffer at the receiving host or actually delivered to sending
 - Variant: block until receiver processes the message
- Six combinations of persistence and synchronicity

Computer Science

CS677: Distributed OS

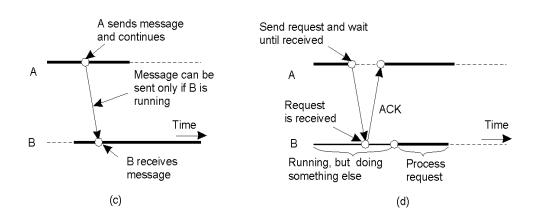
Persistence and Synchronicity Combinations



- a) Persistent asynchronous communication (e.g., email)
- b) Persistent synchronous communication



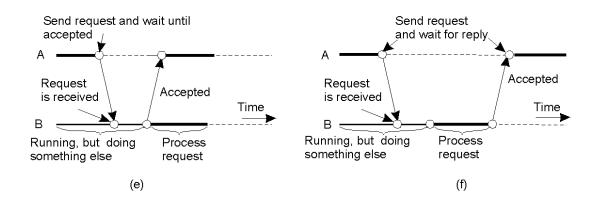
Persistence and Synchronicity Combinations



- c) Transient asynchronous communication (e.g., UDP)
- d) Receipt-based transient synchronous communication



Persistence and Synchronicity Combinations



- e) Delivery-based transient synchronous communication at message delivery (e.g., asynchronous RPC)
- f) Response-based transient synchronous communication (RPC)

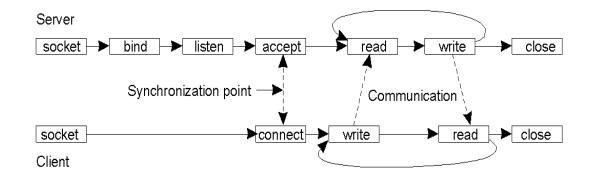


CS677: Distributed OS

```
Lecture 9, page 9
```

Message-oriented Transient Communication

Many distributed systems built on top of simple message-oriented model
 Example: Berkeley sockets





Berkeley Socket Primitives

Primitive	Meaning		
Socket	Create a new communication endpoint		
Bind	Attach a local address to a socket		
Listen	Announce willingness to accept connections		
Accept	Block caller until a connection request arrives		
Connect	Actively attempt to establish a connection		
Send	Send some data over the connection		
Receive	Receive some data over the connection		
Close	Release the connection		



CS677: Distributed OS

Lecture 9, page 11

Message-Passing Interface (MPI)

- Sockets designed for network communication (e.g., TCP/IP)
 - Support simple send/receive primitives
- Abstraction not suitable for other protocols in clusters of workstations or massively parallel systems
 - Need an interface with more advanced primitives
- Large number of incompatible proprietary libraries and protocols
 - Need for a standard interface
- Message-passing interface (MPI)
 - Hardware independent
 - Designed for parallel applications (uses *transient communication*)
- Key idea: communication between groups of processes
 - Each endpoint is a (groupID, processID) pair



MPI Primitives

Primitive	Meaning	
MPI_bsend	Append outgoing message to a local send buffer	
MPI_send	Send a message and wait until copied to local or remote buffer	
MPI_ssend	Send a message and wait until receipt starts	
MPI_sendrecv	Send a message and wait for reply	
MPI_isend	Pass reference to outgoing message, and continue	
MPI_issend	Pass reference to outgoing message, and wait until receipt starts	
MPI_recv	Receive a message; block if there are none	
MPI_irecv	Check if there is an incoming message, but do not block	



CS677: Distributed OS

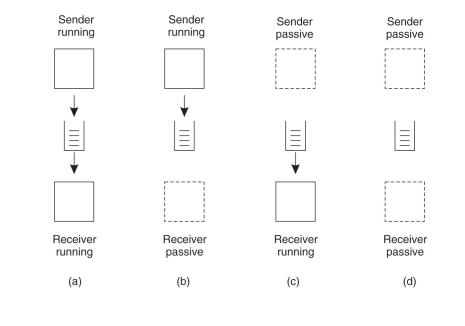
Lecture 9, page 13

Message-oriented Persistent Communication

- Message queuing systems
 - Support asynchronous persistent communication
 - Intermediate storage for message while sender/receiver are inactive
 - Example application: email
- Communicate by inserting messages in queues
- Sender is only guaranteed that message will be eventually inserted in recipient's queue
 - No guarantees on when or if the message will be read
 - "Loosely coupled communication"



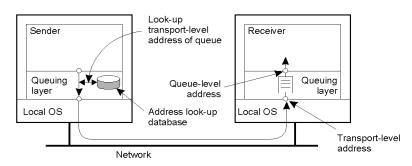
Message-Queuing Model (1)





Lecture 9, page 15

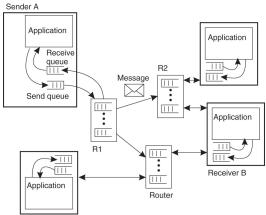
Message-Queuing Model



Primitive	Meaning	
Put	Append a message to a specified queue	
Get	Block until the specified queue is nonempty, and remove the first message	
Poll	Check a specified queue for messages, and remove the first. Never block.	
Notify	Install a handler to be called when a message is put into the specified queue.	



General Architecture of a Message-Queuing System (2)

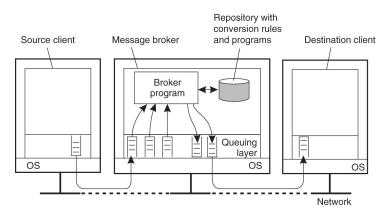


- Queue manager and relays
 - Relays use an overlay network
 - Relays know about the network topology and how to route



Lecture 9, page 17

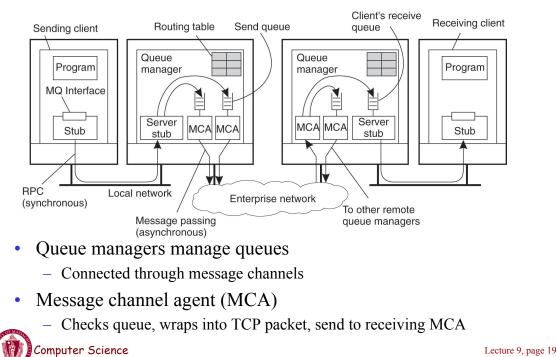
Message Brokers



- Message broker: application level gateway in MQS
 - Convert incoming messages so that they can be understood by destination (format conversion)
 - Also used for pub-sub systems



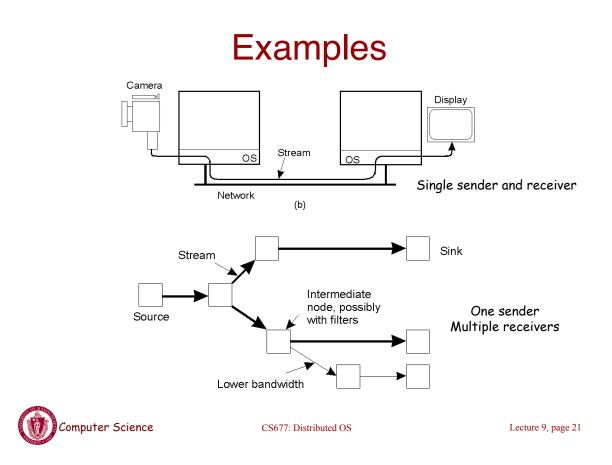
IBM's WebSphere MQ



Stream Oriented Communication

- Message-oriented communication: request-response
 - When communication occurs and speed do not affect correctness
- Timing is crucial in certain forms of communication
 - Examples: audio and video ("continuous media")
 - 30 frames/s video => receive and display a frame every 33ms
- Characteristics
 - Isochronous communication
 - Data transfers have a maximum bound on end-end delay and jitter
 - Push mode: no explicit requests for individual data units beyond the first "play" request





Streams and Quality of Service

- Properties for Quality of Service:
- The required bit rate at which data should be transported.
- The maximum delay until a session has been set up
- The maximum end-to-end delay .
- The maximum delay variance, or jitter.
- The maximum round-trip delay.



Quality of Service (QoS)

- Time-dependent and other requirements are specified as *quality of service (QoS)*
 - Requirements/desired guarantees from the underlying systems
 - Application specifies workload and requests a certain service quality
 - Contract between the application and the system

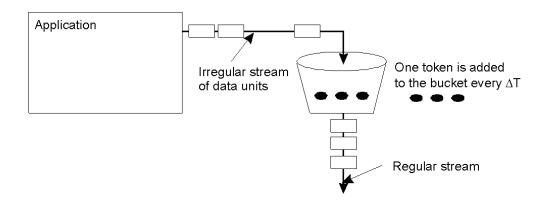
Characteristics of the Input	Service Required	
•maximum data unit size (bytes)	 Loss sensitivity (bytes) 	
 Token bucket rate (bytes/sec) 	•Loss interval (μsec)	
•Toke bucket size (bytes)	 Burst loss sensitivity (data units) 	
•Maximum transmission rate (bytes/	 Minimum delay noticed (μsec) 	
sec)	 Maximum delay variation (μsec) 	
	 Quality of guarantee 	



CS677: Distributed OS

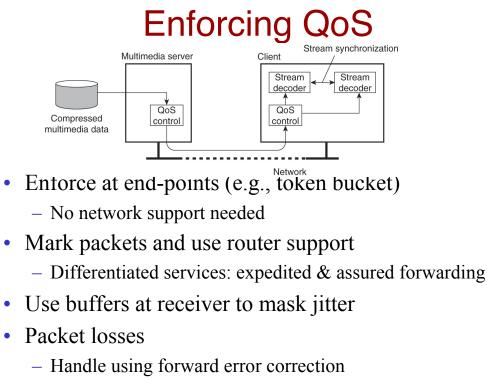
Lecture 9, page 23

Specifying QoS: Token bucket



- The principle of a token bucket algorithm
 - Parameters (rate r, burst b)
 - Rate is the average rate, burst is the maximum number of packets that can arrive simultaneously

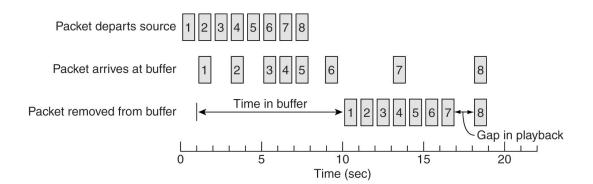




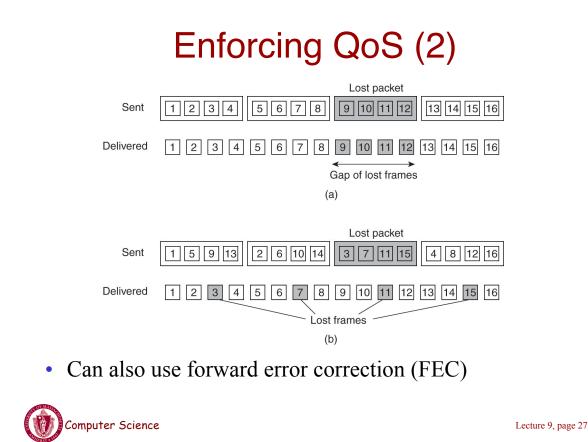
- Use interleaving to reduce impact Computer Science

Lecture 9, page 25

Enforcing QoS (1)





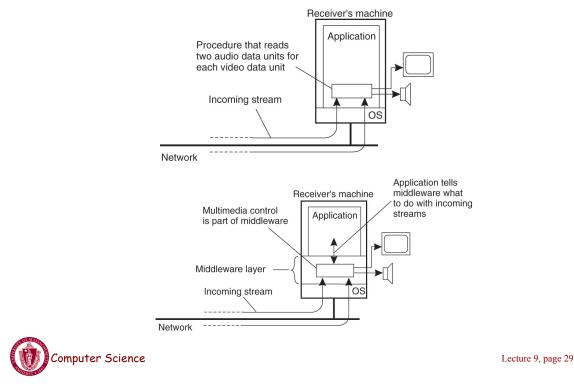


Stream synchronization

- Multiple streams:
 - Audio and video; layered video
- Need to sync prior to playback
 - Timestamp each stream and sync up data units prior to playback
- Sender or receiver?
- App does low-level sync
 - 30 fps: image every 33ms, lip-sync with audio
- Use middleware and specify playback rates



Synchronization Mechanism

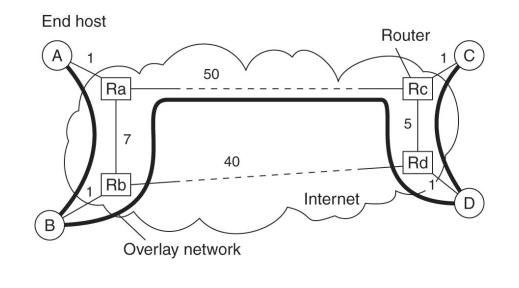


Multicasting

- Group communication
 - IP multicast versus application-level multicast
 - Construct an overlay multicast tree rooted at the sender
 - Send packet down each link in the tree
- Issues: tree construction, dynamic joins and leaves



Overlay Construction





Lecture 9, page 31

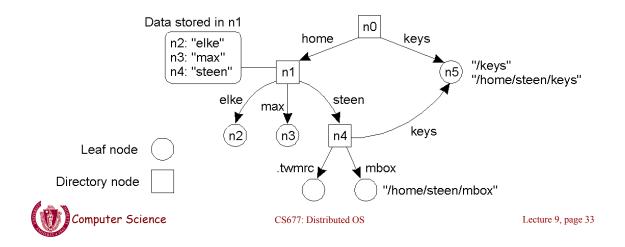
New Topic: Naming

- Names are used to share resources, uniquely identify entities and refer to locations
- Need to map from name to the entity it refers to
 - E.g., Browser access to <u>www.cnn.com</u>
 - Use name resolution
- Differences in naming in distributed and non-distributed systems
 - Distributed systems: naming systems is itself distributed
- How to name mobile entities?



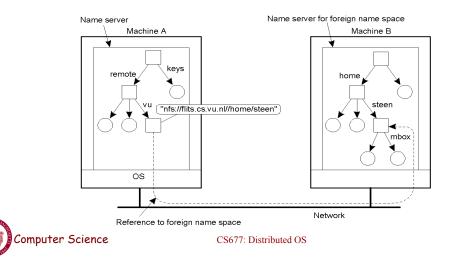
Example: File Names

- Hierarchical directory structure (DAG)
 - Each file name is a unique path in the DAG
 - Resolution of /home/steen/mbox a traversal of the DAG
- File names are *human-friendly*



Resolving File Names across Machines

- Remote files are accessed using a node name, path name
- NFS mount protocol: map a remote node onto local DAG
 - Remote files are accessed using local names! (location independence)
 - OS maintains a mount table with the mappings



Lecture 9, page 34

Name Space Distribution

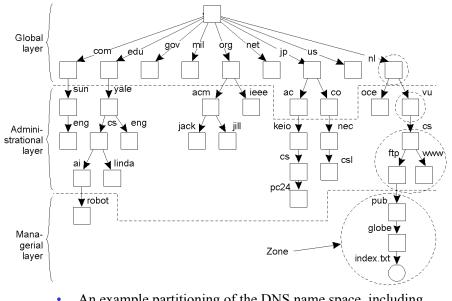
- Naming in large distributed systems
 - System may be global in scope (e.g., Internet, WWW)
- Name space is organized hierarchically
 - Single root node (like naming files)
- Name space is distributed and has three logical layers
 - Global layer: highest level nodes (root and a few children)
 - Represent groups of organizations, rare changes
 - Administrational layer: nodes managed by a single organization
 - Typically one node per department, infrequent changes
 - Managerial layer: actual nodes
 - Frequent changes
 - Zone: part of the name space managed by a separate name server



CS677: Distributed OS

Lecture 9, page 35

Name Space Distribution Example



• An example partitioning of the DNS name space, including Internet-accessible files, into three layers.



Name Space Distribution

Item	Global	Administrational	Managerial
Geographical scale of network	Worldwide	Organization	Department
Total number of nodes	Few	Many	Vast numbers
Responsiveness to lookups	Seconds	Milliseconds	Immediate
Update propagation	Lazy	Immediate	Immediate
Number of replicas	Many	None or few	None
Is client-side caching applied?	Yes	Yes	Sometimes

• A comparison between name servers for implementing nodes from a large-scale name space partitioned into a global layer, as an administrational layer, and a managerial layer.

• The more stable a layer, the longer are the lookups valid (and can be cached longer)



CS677: Distributed OS

Lecture 9, page 37

Programming Assignment 1

- Goal: familiarity with RPCs, threads, sync, distributed application design
- Design a multi-tier micro-blogging site

